

FINAL REPORT OF THE CALIFORNIA PUBLIC UTILITIES COMMISSION'S WORKING GROUP ON

LOAD SHIFT

JANUARY 31, 2019

EXECUTIVE SUMMARY

As California progresses toward its goal of 100% carbon-free electricity, Load Shift could play an increasingly significant role. Load Shift means enabling and incentivizing customers to meet their electricity needs ("take") during periods of surplus generation, lower energy prices, and lower emissions, while reducing their consumption ("shed") during periods of scarcity and higher emissions. A wide range of existing and emerging technologies are able to provide Load Shift now and the benefits of doing so are growing. Studies suggest beginning in 2025 up to \$600 million (2015\$) could be saved annually by shifting load to avoid the curtailment of renewable generation.1 And this value assessment grows when other benefits are considered (e.g., Resource Adequacy) and higher levels of renewable penetration are assumed.

This Report documents the efforts of a Load Shift Working Group (Working Group) led by the California Public Utilities Commission (CPUC) to determine and evaluate viable Load Shift product designs. Working collaboratively, a representative cross-section of stakeholders developed six different proposals on how Load Shift could be designed, sourced, incentivized and evaluated. The proposals aim to serve a range of grid needs, beginning with helping to avoid renewable generator curtailment. The proposals rely on a variety of dispatch methods, price and greenhouse gas (GHG) signals, and load schedules to prompt customers to increase or decrease their usage in line with available, zero-marginal cost renewable generation. This package of proposals provides a diverse range of options through which California can begin to actively test, refine and develop the Load Shift market needed to reach a 100% carbon-free grid.

CONTENTS

Executive Summary	1
Introduction	2
Load Shift Working Group Background and Report Organization	5
Load Shift Proposal Evaluation Criteria: What does success look like?	5
Products Proposals	7
Product Evaluation	12
Additional Considerations	16
Recommendations	18
Appendix A: Contributing Organizations	19



In support of the proposals advanced by this Report, the Working Group considered California's approach to Resource Adequacy, data access, coordination with the California Independent System Operator (CAISO), and assessing GHG impacts. In considering these issues, and many others, the Working Group identifies regulatory obstacles to achieving Load Shift, but concludes those obstacles are not insurmountable. Based on this assessment. the Working Group recommends California brings new focus to developing Load Shift as a resource. To begin, the Commission should invite pilots along the lines of the proposals envisioned here. With active testing, oversight, refinement, appropriate valuation and support such pilots could lead to a mature, significant Load Shift resource.

INTRODUCTION

CHALLENGES EMERGING FROM RENEWABLE INTEGRATION

California has substantially increased its share of electricity consumption met by renewable energy, reaching 32% of retail sales in California in 2017. Today more than 23,000 MW of intermittent resources are operational, including over 5,000 MW of wind and 17,000 MW of solar.² Because these renewable resources are "fueled" by wind and sun, they introduce new variability to power system operations based on natural cycles and the weather.

As illustrated in Figure 1, two challenges emerge from California's new renewable power supplies: an oversupply of generation in the middle of the day, which contributes to the curtailment of renewable generation, and significant

ramps in the morning and evening, which are demands on non-solar resources to respond to the beginning and end of the daily solar production cycle. Adding to the complexity, the impacts of oversupply and ramping vary season-to-season, day-to-day, and location-to-location.

CAISO market data show an acceleration in negative market prices and renewable curtailment, two leading symptoms

TYPICAL SPRING DAY

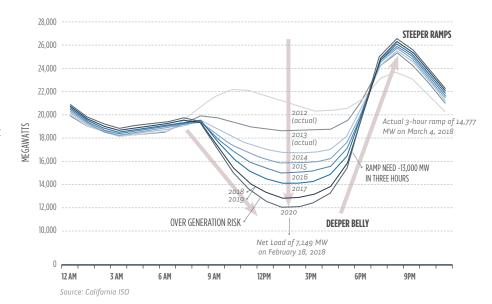


FIGURE 1. California's Duck Curve in 2018

WIND AND SOLAR CURTAILMENT TOTALS BY MONTH

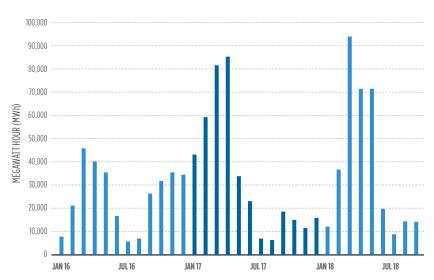


FIGURE 2. California Wind and Solar Monthly Curtailments

of oversupply. In 2017, average system marginal day-ahead energy prices fell below zero in over 110 hours, all during midday hours in the first two quarters with high levels of solar generation and high hydro conditions. In 2018, the same conditions were reached in 77 hours.³ In comparison, these prices were negative during only three hours during all of 2016.⁴ Figure 2 shows an upward trend in economic curtailment over the past three years.⁵ Roughly half of this curtailment occurs locally, the result of oversupply within a

^{2 &}quot;Tracking Progress - Renewable Overview" California Energy Commission. June, 2018. https://www.energy.ca.gov/renewables/tracking_progress/documents/renewable.pdf

³ Data provided to the Load Shift Working Group by CAISO. Current as of December 28, 2018.

^{4 &}quot;2017 Report on Market Issues & Performance." CAISO. June 2018. http://www.caiso.com/Documents/2017AnnualReportonMarketIssuesandPerformance.pdf

[&]quot;Managing Oversupply." CAISO. October, 2018. http://www.caiso.com/informed/Pages/ManagingOversupply.aspx.

transmission constrained area, while the other half is systemwide.

These challenges have been a regular part of California's clean energy discussion since the introduction of the CAISO's Duck Curve in 2011. But recent events underscore the urgency of addressing them: in 2018 California's oversupply and ramping demands reached levels almost four years ahead of what was originally forecasted. Meanwhile, with the adoption of SB 100, California deepened its commitment to increasing the key contributing factors of the Duck Curve, setting the bold goal of powering California with 100% clean, carbon-free electricity by 2045.

ADDRESSING CHALLENGES OF RENEWABLE INTEGRATION

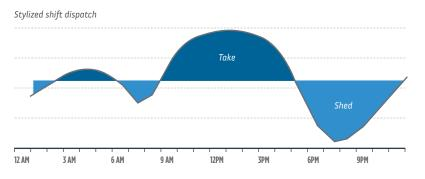


FIGURE 3. Targeted Load Shift
Source: LBNL for the Load Shift Working Group

Solutions to these challenges include a wide-range of policy, market, and infrastructure changes, including: better alignment of retail rates with the cost of service, broader power exchanges across the western region, more available flexible generation, the deployment of energy storage and the focus of this report: Load Shift. The intent of Load Shift is coordinated, targeted modification of customer energy consumption timing to better align with low-cost, lowemission power generation resources. In practice, Load Shift means enabling and incentivizing customers to meet their electricity needs ("take") during periods of surplus generation and lower energy prices/emissions, while reducing their consumption ("shed") during periods of renewable scarcity and relatively high energy prices/emissions. This dynamic is illustrated in Figure 3 ("Targeted Load Shift Schedule"). This Figure shows the inverse of the duck curve, illustrating a target Load Shift schedule that would complement renewable power supplies through take (pink areas) during periods of oversupply and shed (blue areas) during periods of scarcity.

THE POTENTIAL FOR LOAD SHIFT

In 2015 the CPUC sponsored a study by the Lawrence

Berkeley National Lab (LBNL) to assess the potential for Demand Response to meet ongoing and emerging grid needs in California. According to the study, by 2025 California could shift between 10-20 GWh (2-5% of daily load) of load.⁶ Further, the study concludes shifting load could save between \$200-600 million (2015\$) in costs associated with curtailing renewable generation. SB100, adopted subsequent to the completion of these estimates, likely increases their magnitude.

Based on LBNL's study, estimated cost reductions made possible by Load Shift are primarily the result of avoiding renewable power overgeneration and curtailment. Put simply: effective Load Shift strategies allow more of California's renewable generation to serve California's

customers rather than being curtailed or exported. Absent this solution, fulfilling the state's renewable energy goals would require incremental renewable generators, which would continue making positive contributions during periods of high-load, but in turn intensify the challenges exhibited by the Duck Curve during periods of low-load. This conclusion has been underscored by subsequent analysis; the Commission's 2017 Integrated Resource Planning Modeling, completed by E3 with guidance from the Commission, concluded Load Shift may provide a valuable contribution to long term resource portfolios.⁷

ADDRESSING NEED FOR CAPACITY, DISTRIBUTION SERVICE, AND CUSTOMER BILL MANAGEMENT

Beyond avoided renewable generator curtailment, additional benefits can accrue through well-timed, well-placed Load Shift resources. A summary of these potential benefits include:

- Energy Cost Reductions: By reducing the need to dispatch conventional generators, Load Shift has the potential to lower the marginal cost of generation in both day-ahead and real-time energy markets;
- Emission Reductions: Where conventional generator dispatch is avoided, Load Shift also reduces both GHG emissions and local particulates, contributing to the mitigation of climate change, improving local air quality, encouraging environmental justice;
- System, Local and Flexible Resource Adequacy: As
 explained in additional detail on page 28, Load Shift is
 not recognized in the current RA framework, but has the
 potential to reduce peak and ramping needs, at both the
 system and local level;

^{6 &}quot;Shift Demand Response: A Primer." Lawrence Berkeley National Laboratory and Schatz Energy Research Center– Humboldt State University. February, 2018. https://gridworks.org/wp-content/uploads/2018/02/Shift-Demand-Response-Primer_Final_180227.pdf

⁷ Presentation to the Load Shift Working Group by CPUC and E3 Slide 16. April 2018. https://gridworks.org/wp-content/uploads/2018/04/04.18.18-Load-Shift-Working-Group-workshop-3 final.pdf

- Transmission Capacity: Like the impact on Resource Adequacy demands, Load Shift may contribute to a reduced need for high-voltage transmission;
- Distribution System Services: Load Shift may reduce the cost of distribution systems while easing operations by giving operators new flexibility to shift load off circuit peaks, increase load in locations where distributed generation currently exceeds demand, and where the resource is inverter based, support voltage regulation;
- Customer Bill Savings: Load Shift provides customers
 the opportunity to reduce both volumetric and demand
 charges, shifting their consumption to periods of relatively
 low costs.

These benefits could be substantial and significant, but they are not guaranteed and will require additional consideration. Beyond avoiding renewable curtailment, the LBNL Study did not quantify these potential benefits, so the potential upsides specific to Load Shift have not been considered, nor have their costs. Furthermore, two factors impact whether these potential benefits are realized. First, uncoordinated and untargeted Load Shift could also raise costs in each of these categories, primarily by contributing to (rather than reducing) peak load. Second, if customers take additional energy without a subsequent shed event some of these benefits would not be realized. As the following section introduces, load can be shifted, but shift alone does not guarantee a positive outcome. To be effective, the Load Shift needs to be well-timed and well-placed.

SOURCES OF LOAD SHIFT

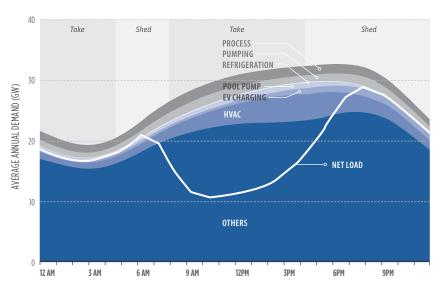


FIGURE 4. Sources of Load Shift



Sources of Load Shift can be found across commercial, industrial and residential customer classes, from both tested and emerging technologies. Electricity end-uses that can readily provide Load Shift include: air conditioning, refrigerated warehouses, water supply and treatment, commercial and industrial batch processes, smart plugs and electric space and water heating. Emerging technologies stand to contribute as well, especially battery storage and electric vehicle charging. These end uses are better prepared than ever to quickly and reliably deliver shift through

automated responses to dispatch signals or preset schedules. Figure 4 illustrates these capabilities, showing the aggregate typical demand patterns for several shiftable load types in California, forecasted for 2025 along with the net load and times of need to Shift.

In sum, a compelling case has emerged for Load Shift, driven by current and forecasted grid conditions, estimates of value, and technological readiness. The remainder of the Report focuses on how California can begin to realize the potential of this resource.

LOAD SHIFT WORKING GROUP BACKGROUND AND REPORT ORGANIZATION

COMMISSION GUIDANCE

The Commission recognized the importance of Load Shift in D. 17-10-017, creating the Load Shift Working Group to develop a proposal for foundational elements of new models of demand response. The Commission gave the Working Group the following six tasks:

- 1. Defining and developing new [Load Shift] products including load consumption and bi-directional products;
- 2. Developing a proposal of whether and how to pay a capacity value for load consuming and bi-directional products to provide to the RA proceeding;
- Developing a list of data access issues relevant to new models that should be addressed prior to launching new models;
- 4. Developing a proposal on how to better coordinate the efforts of CAISO and the Commission;
- 5. Identifying the value of new products to provide to the Resource Adequacy proceeding; and
- 6. Consideration of an energy storage emission metric for any energy storage related proposal.8

The Working Group was first convened in-person in February 2018, meeting 11 times throughout 2018, with facilitation and support from Gridworks and the Commission's Energy Division. The Working Group includes 85 stakeholders representing 63 organizations. Collectively, these organizations comprehensively represent customers, providers of demand response services, utilities, and grid operators.

This report intends to address the six prescribed tasks and meet the Commission's directive to inform a new rulemaking for developing new models of demand response. The central challenge addressed by the Working Group was to define and develop potential Load Shift products, therefore the heart of the report ("Product Proposals") are six diverse proposals on how California may go about developing its Load Shift resource. That central section of the report is bookended by the following additional sections:

- Evaluation Criteria: What Does Success Look Like?
 Identifying what the Working Group considered to be criteria of success for Load Shift product proposals;
- Proposal Evaluation: Comparing and contrasting product proposals relative to the Working Group's key evaluation criteria;

- Responses to Commission Questions: Addressing specific questions of the Commission on Resource Adequacy, data access, coordination with CAISO, and GHG emission metrics;
- **Recommendations:** Recommending next steps for the Commission on Load Shift.

HOW THE REPORT REFLECTS WORKING GROUP MEMBER PERSPECTIVES

Consistent with the Decision's direction, the report does not "resolve every issue thoroughly," but rather provides a broad perspective and starting point for a new Commission rulemaking on how to modernize demand response.

Recognizing this report serves as a starting point, it provides a collective expression of the Working Group rather than an account of every party's position on every issue. Some parties disagree with some parts of the report, but agree the report provides a reasonable foundation. Where such disagreements are likely to carry into future consideration of Load Shift, this report highlights the issue using a pop-out box, as exemplified to the left.

The Working Group hopes this report will help inform a new era of demand response with a new focus on renewable generation integration. The Working Group believes the topic warrants further and deeper engagement of stakeholders in California and beyond.

HIGHLIGHTING ISSUES

This report uses pop out boxes to highlight key issues that will likely require further consideration as Load Shift develops.

LOAD SHIFT PROPOSAL EVALUATION CRITERIA: WHAT DOES SUCCESS LOOK LIKE?

GUIDING PRINCIPLES

To facilitate the development of Load Shift product proposals, the Working Group developed a comprehensive Evaluation Framework to ensure product proposals reflect California's priorities for the electricity system. In developing the Evaluation Framework, the Working Group relied on the Commission's Decision 16-09-056 for guidance. ⁹ This Decision provides the following goal and principles for demand response:

⁸ D.18-06-012, Page 78. CPUC.

⁹ D. 16-09-056, Page 47. CPUC.

Goal:

Commission-regulated demand response programs shall assist the State in meeting its environmental objectives, cost-effectively meet the needs of the grid, and enable customers to meet their energy needs at a reduced cost.

Principles:

- Demand response shall evolve to complement the continuous changing needs of the grid;
- Demand response customers shall have the right to provide demand response through a service provider of their choice and Utilities shall support their choice by eliminating barriers to data access;
- Demand response shall be implemented in coordination with rate design;
- Demand response processes shall be transparent; and
- Demand response shall be market-driven leading to a competitive, technology-neutral, open-market in California with a preference for services provided by third-parties through performance-based contracts at competitively determined prices, and dispatched pursuant to wholesale or distribution market instructions, superseded only for emergency grid conditions.

Interpreting these principles in the context of Load Shift, the Working Group drew the following conclusions:

- Load Shift products should be technologically neutral, open to all sources and end uses.
- Load Shift products should reflect grid needs, especially integration of renewables, while accounting for customer needs and capabilities.
- Load Shift should not be "one-size fits all;" different customer classes, technologies, business models and stakeholders have value to add and should be encouraged.
- Load Shift may include both "take" and "shed" and the
 two may be asymmetric. A requirement that any take be
 offset by an equal shed (an arrangement referred to as
 "energy neutral") is technologically impractical for actual
 end-uses, technologically impractical for CAISO's market
 optimization, and not necessarily representative of grid
 needs

ENERGY NEUTRAL

The question of whether Load Shift should be energy neutral is significant. As a first step, the CAISO's Energy Storage and Distributed Energy Resources (ESDER) 3 process focused solely on energy storage in part to ensure Load Shift is effectively energy neutral until the issue received a more thorough policy vetting. The CAISO's concern was that take without shed could lead to unproductive outcomes and emission increases.

This Working Group considered this concern, concluding such outcomes were unlikely due to the mitigating impact of retail rates. Participants agreed that in all proposals customers must still pay their retail rate during take events, deterring frivolous consumption.

EVALUATION FRAMEWORK: PRODUCT DESCRIPTIONS AND PRIORITY CRITERIA

Drawing on these guiding principles, the Working Group developed an evaluation framework requiring each proposal to provide a standard, detailed description of the product and to assess the strengths of each product relative to the same criteria. Appendix A to this report provides a completed evaluation framework for each product. From those full frameworks, the Working Group prioritized the following components to highlight:

- · Summary Description
- Dispatch Method and Granularity: How are the resources intended to be dispatched? Is it CAISO Market Integrated or otherwise informed by market prices? What are the locational and temporal limits to dispatch?
- Grid Needs: What grid needs does the product aim to address?
- Potential Costs: What are the potential costs to ratepayers?
- Accessibility to Customers: What is the anticipated ability
 of customers to respond to the product at the time and
 place needed?
- Performance Evaluation: How would the product's performance be evaluated?
- **GHG Impacts:** What are the potential impacts on California's GHG gas reduction targets?
- **Regulatory Readiness:** What additional regulatory steps would be needed for implementation?

The Working Group chose to highlight these components of the product proposals because they are reasonably reflective of California's priorities for demand response and diverse enough to reflect meaningful differences between product proposals. Each product proposal was evaluated using these criteria, ensuring comparability between the products and

consistency in evaluation. The following section addresses each component for each product proposal.

PRODUCTS PROPOSALS

The Working Group collaborated to create six diverse product proposals. ¹⁰ The following sections summarize each proposal. Each proposal provides a distinct path through which California's Load Shift capabilities could be developed. The proposals are not mutually exclusive, but many are complementary to various degrees.

The following section summarizes each proposal. Complete product evaluations are available at https://gridworks.org/wp-content/uploads/2018/11/LSWG_Report-Appendices_11.30.docx.

LOAD SHIFT RESOURCE 2.0

Summary Description: Load Shift Resource (LSR) 2.0 builds on the CAISO's recently adopted proxy demand resource-load shift resource (PDR-LSR) product which enables battery storage devices to provide Load Shift. 11 CAISO's PDR-LSR:

- builds on existing shed PDR model, allowing customers to take additional power at negative market prices down to the current price floor of -\$150/MWh;
- requires the participant to use an energy storage device
 (i.e., a battery system) that can be sub-metered, allowing
 baseline measurement of energy charged and discharged
 at the energy storage device level;
- allows participating resource to be either shed or take with each being treated as a distinct resource by the CAISO;
- identifies shed resources as eligible for Resource Adequacy (just as they are under existing PDR), while take resources are ineligible for Resource Adequacy capacity or ancillary services;
- mandates resources be able to participate in the real-time market and be dispatchable in 15- or 5-minutes intervals.

PDR-LSR is not a product being proposed for further consideration by this Working Group because, as designed, the product is not technology neutral by only allowing battery storage to participate. To achieve technological neutrality, the Working Group developed the concept of LSR 2.0. This proposal makes key changes to PDR-LSR.¹² LSR 2.0:

• applies to all technology types, rather than being limited to

- energy storage;
- allows for all approved baselines to be used to measure performance, rather than being limited to the methodology CAISO developed for use by sub-metered storage resources;
- enables resources to participate in day-ahead, real-time, or both markets;
- settles at the premise or the device level, rather than device level (only); and
- allows for bids for take that are positive, up to the CAISO's net benefit test threshold, rather than only negative prices.

Dispatch Method and Granularity: As summarized above, this product would be fully market integrated and dispatched by CAISO. With regards to locational granularity, PDR is dispatched at the resource level, which by default is as broad as a sub-LAP¹³ and can have a custom setup to be as narrow as a price node (Pnode); CAISO's most granular point of visibility is a circuit substation, making market dispatch at the distribution level impossible. With regards to temporal granularity, LSR 2.0 would allow 15-minute intervals to be packaged into hourly blocks, giving customers an option to reduce their exposure to 15-minute market prices and associated complexity.

Grid Needs: LSR 2.0 would provide day-ahead or real-time take or shed through the CAISO markets, thereby contributing to avoided renewable curtailment. Shed resources would be Resource Adequacy eligible, consistent with current Resource Adequacy rules. Service of ramping needs through both shed and take may provide positive contributions to California's need for flexible Resource Adequacy, although eligibility for direct flexible Resource Adequacy value is currently limited by Resource Adequacy rules.¹⁴

Potential Costs: To the extent LSR 2.0 is determined to provide benefits beyond wholesale energy, the Commission may consider incentives commensurate with the value of those benefits.

Accessibility to Customers: Ability is analogous to current PDR-LSR customer experiences in meeting participation requirements and dispatch instructions.

Performance Evaluation: In 2018 the Federal Energy Regulatory Commission (FERC) approved baseline calculation measures previously developed under the CAISO's ESDER 2 process. It is possible LSR 2.0 could rely on these evaluation tools following further evaluation of their adequacy.

¹⁰ These proposals are concepts which would need further detail before implementation. Many of the products were conceptualized to include a variety of options, leaving determinations about which options are most desired for subsequent evaluation. If the Commission chooses to operationalize these proposals as policies, programs or pilots, stakeholders will need to refine the proposals to provide necessary detail.

 $^{11\,}ESDER\,Stakeholder\,Initiative.\,CAISO.\,https://www.caiso.com/informed/Pages/StakeholderProcesses/EnergyStorage_DistributedEnergyResources.aspx$

¹² These deviations from PDR-LSR would require consideration through a CAISO stakeholder process, approval by CAISO's Board of Governors, and subsequent FERC approval.

13 Sub-Load Aggregation Points (Sub-LAPs): A CAISO defined subset of PNodes within a Default Load Aggregation Point (DLAP). CAISO has defined 23 Sub-LAPs, which are geographic areas that divide the electric grid. PG&E's service territory is divided into 16 Sub-LAPs; SCE's service territory is divided into 6 Sub-LAPs; and SDG&E's service territory consists of one Sub-

areas that divide the electric grid. PG&E's service territory is divided into 16 Sub-LAPs; SCE's service territory is divided into 6 Sub-LAPs; and SDG&E's service territory consists of one Sub-LAP. SubLAPs are the common unit at which day-ahead load forecasting is done, and affect how loads can be aggregated into market bids. Proxy Demand Response is dispatched at the resource level and settled at the Aggregated-Pnode (APnode) level.

¹⁴ A full discussion of Resource Adequacy value can be found on pages 16-17.

PERFORMANCE EVALUATION

Changes in the technologies and customer segments that now provide demand response introduce new evaluation challenges, including more frequent dispatch, device participation, bi-directional operation, and potentially export. These new challenges, which are not limited to Load Shift, will require time and resources to resolve.

Consideration of effective performance evaluation methodologies for Load Shift can be informed by the results of PG&E's Excess Supply Pilot (XSP), which has been utilizing a reverse of the 10-in-10 baseline. Additionally, PG&E and researchers are examining the validity and accuracy of the ESDER 2 baselines when they are frequently used and bidirectional. The report is expected to be finalized in summer 2019 as part of PG&E DR Emerging Technology Assessment (DRET).

GHG Impacts: Exposure to CAISO market energy prices incentivizes LSR 2.0 participants to take at periods of negative- or low-pricing, which correlate strongly with periods of low emissions in the CAISO system, leading to the conclusion that LSR 2.0 would be unlikely to increase GHG emissions materially.

Regulatory Readiness: Product would require approval by the CAISO, CPUC and FERC following a stakeholder initiative focusing on the adaptation of the storage specific PDR-LSR for technological neutrality. It would also require equivalent new tariffs or contracts with the LSE. If additional incentives are warranted, determination of such incentives would also require CPUC consideration.

* CRITICAL CONSUMPTION PERIOD

Summary Description: The Critical Consumption Period product is a retail load increase demand response product. Incremental load increase is triggered directly by the LSE based on negative wholesale day-ahead nodal market prices and paid (or pays) the real-time nodal wholesale market prices. The load increase (Critical Consumption) would occur during periods of day-ahead negative pricing and likely renewable curtailment due to low net load. The retail load increase would be incentivized by having lower generation costs due to negative or low real-time wholesale market nodal prices for energy passed through to the participating customer by the LSE. (The customer would continue to pay the non-energy components of the retail rate). There could possibly be a monthly participation incentive as well.

Dispatch Method and Granularity: The CCP would be dispatched by the program administrator based on dayahead market price and linked to the real-time market as the real-time price is passed onto the customer. Therefore the product is considered market informed. The locational granularity of dispatch would be the p-node and dispatch could occur at hourly intervals (hourly, fifteen, or five minutes) that are capable by the LSE for settlement.

Grid Needs: The intent of this product is to create a retail demand response product that dynamically reshapes the participating customers' loads in ways favorable to the grid while minimizing renewable energy curtailment. The product enables load-serving entities to anticipate and incorporate the expected take into their CAISO load bids. Unlike LSR 2.0, this product is not intended to serve any Resource Adequacy needs, but will serve to create a more favorable load shape during low net load periods.

Potential Ratepayer Costs: At the proposed pilot level, potential ratepayer costs are minimal; however, at scale this proposal might introduce other ratepayer costs which would be addressed at that time.

Accessibility to Customers: Program administrator to notify customers as soon as possible after the CAISO dayahead market run, in no event later than by 5 pm of a critical consumption period opportunity for the following day. The customer would be able to determine the available quantity and duration of their Load Shift in consultation with the program administrator.

CONFLICTING RETAIL RATE DESIGN

Increasing energy consumed (take) increases a customer's volumetric retail consumption charges during certain periods and may increase its demand charges. For Load Shift to be an attractive option for customers, the customer must see a cost decline through shedding power at another higher price period or (price arbitrage), an offsetting incentive or motivation for the participating customer, or a combination of these. This can occur through changes to the customer's underlying rate design, through a mitigating financial mechanism, or through bidding strategy, as has been shown in the XSP.

Performance Evaluation: A resource's performance would be evaluated relative to a 10/10 baseline methodology, implemented by the product's administrator, similar to PG&E and Olivine's Excess Supply Pilot's (XSP) use of a reverse 10/10 baseline for load increase.

GHG Impact: Like LSR 2.0, CCP exposes customers to negative- or low-prices in CAISO markets, which correlate strongly with periods of low emissions in the CAISO system. Because of this structure (positive correlation between marginal prices, net load, and emissions), this fundamental approach would tend to reduce the average emissions, if critical consumption is aligned with negative or low prices, thus matching load shape with grid conditions. Avoided curtailment would further improve the GHG performance of this product.

Regulatory Readiness: The primary challenge of implementing CCP is the impact of participation on the participating customer's retail maximum demand charge, including the non-coincident facilities related demand charge, which for transmission rates is set by the FERC, as well as CPUC-jurisdictional demand charges. If the solution to this challenge is a change to the participating customer's tariff, this may pose significant regulatory challenges. If the solution is to offset the financial disincentives to consume to prevent renewable curtailment, a monthly participation payment to incentivize participation, while energy prices are not currently significantly negative (similar to the XSP) may be appropriate. Looking ahead, CCP could evolve from a pilot to either a new rate (requiring changes in a General Rate Case Phase 2) or demand response program.

MARKET INFORMED DEMAND AUTOMATION SERVICES (MIDAS)

Summary Description: The Market Informed Demand Automation Services (MIDAS) product is an automated smart device demand response product. Under MIDAS, loads are shifted into lower price or lower emission periods based on application program interface (API) that takes as inputs market or grid state informed signals, customer preferences and other end-use operating constraints. MIDAS bundles the signal/preferences/constraints which are processed by a set of decision algorithms and relayed (usually via WiFi) to a controller that is attached to the end-use load. The trigger signal can be informed by market prices or by other grid state indicators such as air emissions. Ultimately the signal is acted upon based on decision algorithms that incorporate customer preferences and end use operation constraints.

Dispatch Method and Granularity: The MIDAS product would be dispatched outside of the CAISO market, but reasonably considered market informed because the GHG signals used to prompt the customer's automated response would be derived from CAISO market data. Locational granularity of market or grid state informed signals can be as low as a CAISO pricing node or a distribution feeder or aggregated to meet a variety of use cases.

Grid Needs: Like LSR 2.0, this product intends to impact CAISO markets and help reduce the cost of service, renewable curtailment, GHG emissions, peak capacity requirements and minimize flexible ramping needs by reducing volatility on the grid. However, because this product in not market integrated, that impact would be indirect, relying on the LSE to anticipate and incorporate the change in load into a load bid in the CAISO market over time as behavior was observed.

Potential Ratepayer Costs: At a pilot level, potential ratepayer costs are minimal; however, at scale this proposal could require more granular meter data than is currently available. 15-minute or 5-minute meter reads would provide the opportunity for finer control of enabled devices.

Additionally, the consumer goods market would be required to enable this type of automation on devices that may not yet have the functionality to respond to APIs.

Accessibility to Customers: First, the customer would link their WiFi-enabled devices into the third party's portal. Second, the customer would tell the third party how sensitive they are to price and/or carbon intensity. Finally, the third party would take actions on the customer's behalf to optimize for the customer's preferences. The third party could send a daily or weekly report summarizing the total cost or carbon saved for the day on the customer's behalf.

Performance Evaluation: As MIDAS is a market informed product there is no formal "settlement" process. The retail customer is compensated by either bill reduction or by emissions reductions. If a customer or aggregator chose to market this resource through PDR-LSR or LSR 2.0, performance evaluation would rely on CAISO designated evaluation. In a more advanced version of the pilot, customers could be exposed to real-time wholesale prices and receive a contract for differences¹⁵ on the real-time rate. This would enable customers to capture energy price savings for performance.

GHG Impacts: This type of product could make demand flexible in a way that it follows near real-time carbon signals, aligning consumption to actual grid carbon intensity. This product can appeal to customers who may be inelastic to price signals but responsive to environmental signals.

Regulatory Readiness: The primary regulatory challenge of a MIDAS pilot is the need to fund the development of necessary APIs so that smart devices can receive necessary signals from the program administrator.



PAY FOR LOAD SHAPE

Summary Description: The Pay for Load Shape (P4LS) product is a range of approaches that could be used to provide target load shapes that are updated periodically based on evolving conditions on the grid. P4LS enables LSEs to establish target load shapes to meet their unique energy needs, and for a Utility Distribution Company (UDC) to tailor the target load shapes to their distribution utilities to further modify the targets if warranted due to local conditions. Customers that meet or approach the target load shape would be compensated based on energy market savings, capacity cost savings (generation, transmission, distribution), and other values provided based on a performance assessment. The specific construction of the target load shapes would depend on the typical net load for the geographic level being targeted.

Dispatch Method and Granularity: P4LS is dispatched outside of the CAISO market, but reasonably considered market informed as the LSEs define the target load shape to meet grid needs. Customer response to the target load

¹⁵ A contract for differences is an arrangement between a buyer and seller to share gains or losses incurred if the actual market price deviates from a forecasted, agreed upon price.

shapes may indirectly change the real-time needs based on the shifts in consumption. The direct effects on the market would come from changes in load bidding behavior by LSEs as experience is gained in observing aggregated customer response (assuming adoption and response is sufficient to change load forecast outcomes). The locational granularity of dispatch could range from a circuit to the Default Load Aggregation Point based on hourly intervals.

Grid Needs: This market informed product intends to favorably shape load to help reduce the cost of service for energy, renewable curtailment, GHG emissions, peak capacity requirement, and minimize flexible ramping capacity needs by addressing volatility on the grid. With appropriate modification based on needs, P4LS can help avoid transmission/distribution investment costs.

Potential Ratepayer Costs: Utilities and LSEs would need to establish methods for forecasting the cost and emissions related to serving customer loads and use these forecasts to develop target load shapes. There would also be costs for administering any evaluation, measurement and verification of load shape savings.

Accessibility to Customers: A broad range of customers are able to participate in P4LS either directly or through an aggregator, comparable to an opt-in Time of Use rate.

Performance Evaluation: Customers who are participating in the program would modify their loads, either at the site-level or in aggregate, and be compensated for the response relative to the target. The customer's load is compared to the target, and a predefined formula is used to score the accuracy of the response. The scores are used to allocate incentives and/or performance payments.

GHG Impacts: The target load shape is being proposed as the "anti-Duck Curve" (with possible contributions from marginal price and emissions forecasts). Because of the structure of the CAISO energy market with positive correlation between marginal prices, net load, and emissions, this fundamental approach would tend to reduce the average emissions provided that the target load shapes accurately match the desired load shape to the actual grid conditions that occur during the performance period. Avoided curtailment would further improve the GHG performance of the P4LS product.

Regulatory Readiness: Although similar to traditional rate design, this proposal would require demonstrating the resource's performance in order to establish the appropriate level of incentives and support to participants. Utilities and LSE's would need to establish methods for forecasting the cost and emissions related to serving customer loads and use these forecasts to develop target load shapes. Additionally, the ability to estimate cost savings of customers adapting to a load shape and how those savings inform incentives for participating customers could become a complicated task.

MARKET INTEGRATED DISTRIBUTION SERVICE (MINTDS)


Summary Description: The Market Integrated Distribution Service (MintDS) proposal builds on LSR 2.0, but adapts the proposal in several key ways. First, the primary focus of the proposal is serving distribution system needs, with wholesale market dispatch as a secondary attribute. Second, the service would be provided by customers on a tariff offered by the utility, with aggregation and coordination services provided by aggregators. Third, in an attempt to bridge different goals of the Commission, the proposal blends ongoing development of distribution services markets in the Commission Rulemaking 14-10-003, the Integration of Distributed Energy Resources and demand response. The proposal seeks to satisfy the following stated principle of the Commission: demand response shall evolve to complement the continuous changing needs of the grid. 16 The tariff offered under this proposal could be an addition ("rider") for customers currently on a utility Net Energy Metering tariff.

Dispatch Method and Granularity: Whereas with LSR 2.0 dispatch is solely a function of wholesale market conditions, this proposal would provide distribution capacity with dispatch determined by the utility, acting as a proactive Distribution System Operator (DSO). As an add on, the DSO would have the right to market any Load Shift not needed for distribution system operations in the wholesale market. Under this proposal, any take events would likely coincide with periods of negative pricing, unless otherwise directed in service of the distribution system. Any shed events are intended to occur during times of grid needs at the direction of the distribution system operator. The product is dispatched at the circuit-feeder level to meet distribution system needs and can be dispatched within seconds.

Grid Needs: The focus of this product is meeting the distribution grid's needs with certain secondary benefits to address renewable curtailment. This proposal aims to mitigate reverse power flow (a condition in which distributed generation outpaces supply on a distribution circuit, thereby sending power in reverse across the substation into the transmission system) and improved voltage management. If this can be successfully accomplished, the distribution grid's ability to accommodate more distributed energy resources may be increased. Unlike traditional CAISO PDR resources within the shed period, this product envisions customers managing energy needs and DER utilization based on TOU rates and further envisions DSO capacity dispatch rights based on future programmatic rules.

Potential Ratepayer Costs: The potential costs to ratepayers of this proposal may include distribution capacity payments to the aggregator, as well as systems and operational costs which may be incurred by the utility in fulfilling the role of the DSO

Accessibility to Customers: This service will be targeted at customers willing to adopt technologies which can receive





and respond to DSO dispatch signals (e.g., EV chargers, advanced inverters coupled to photovoltaics and/or battery storage, automated thermostats). At first this may be an offering for "early adopters" but could expand with broader technology adoption

Performance Evaluation: Distribution services provided could be evaluated through telemetered reporting per program rules with monthly invoicing including performance metrics based on aggregated metered response. Any participation in wholesale markets would be evaluated at the premise level using CAISO-adopted methodologies.

GHG Impacts: The product aims to take power when the distribution system is overloaded by distributed renewable generation and shed load when the circuit is heavily loaded by demand. When distribution need is aligned with CAISO market needs, the resource's GHG benefits would be similar to those of LSR 2.0. The proposal assumes both outcomes contribute to emission reductions, but a specific mechanism for making this determination has not yet been developed.

Regulatory Readiness: Several hurdles exist in implementing this proposal, including:

- developing a tariff allowing a customer to provide distribution system services to the
- the utility and subsequent CPUC approval;
- ensuring the proposal aligns with the implementation of Multiple Use Application (MUA) rules to enable providing multiple services;
- operationalizing the utility/DSO use of the resource;¹⁷ and
- incorporating all LSR 2.0 dependencies.

DISTRIBUTION LOAD SHAPE

Summary Description: The Distribution Load Shape product resembles P4LS, but with a specific additional distribution service dimension. Under this proposal, the customer would permanently provide Load Shift according to a defined schedule, offered by the utility through a tariff. Like P4LS, that schedule would be designed to address the needs of the Duck Curve, including seasonal variations. Building on P4LS, that schedule would be adapted to the needs of the distribution grid where the adopting customer takes service. The tariff offered under this proposal could be an addition ("rider") on customers currently on a utility Net Energy Metering tariff.

Dispatch Method and Granularity: This product is not market integrated but is considered market informed as the Load Shift would follow a predetermined schedule reflecting the needs of the Duck Curve. The resource is not dispatched, but does reflect locational and temporal variations, to the extent those variations are reflected in the schedule proscribed by the utility. Whereas the Market Integrated Distribution Service requires an active DSO, this product allows a more passive resource coordination role.

Grid Needs: This product aims to serve the same grid needs, but reduces the requirements on the customer by providing them a permanent schedule reflecting distribution needs. This focus on the distribution system needs is intended to enable more distributed renewable resources to be interconnected without traditional utility infrastructure upgrades. Where the distribution needs correlate with the system needs (e.g., the peak load on the circuit coincides with the peak load on the system), this product would provide benefits to bulk system, including avoiding

renewable curtailment and peaking capacity needs. This is expected to be the case on most circuits.

Potential Ratepayer Costs: Potential ratepayer costs include the costs of program administration and any incentives offered to the customer for their participation. The proposal recommends those incentives be reflective of the value the service provides to the grid, ensuring a cost-effective resource.

Accessibility to Customers: A broad range of customers are able to participate in this proposal, either directly or through an aggregator, comparable to an opt-in Time of Use rate.

Performance Evaluation: A customer's performance would be evaluated at the premise level compared to a verified historical baseline.

GHG Impacts: The GHG impacts are akin to those provided by P4LS. One additional value which may accrue is the positive impact this proposal can have on the distribution system's ability to accommodate more renewable distributed generation.

Regulatory Readiness: Like P4LS, this proposal would require demonstrating the resource's performance in order to establish the appropriate level of incentives and support to participants. Utilities and LSE's would need to establish methods for forecasting the cost and emissions related to serving customer loads and use these forecasts to develop target load shapes. Because the intention is to vary the customer's schedule at the circuit level this could be a considerable undertaking (e.g., PG&E has 3,000+ distribution circuits). Additionally, the ability to estimate cost savings of customers adapting to a load shape and how those savings are allocated to participating customers could become a complicated task, but holds unique potential to defer utility infrastructure on a permanent basis in preparation for more Californians adopting DERs.

PRODUCT EVALUATION

These six distinct products represent a diverse package of paths California could take to develop its Load Shift capabilities. The Working Group considered their relative merits and what reasoning would justify investment in any of these proposals. To report on insights gained by the Working Group, this section provides a more detailed product evaluation. This evaluation reveals key similarities and differences across a range of criteria.

The section first briefly summarizes the similarities before turning to an exposition of the key differences, including a discussion of why those differences may be important.

PRODUCT SIMILARITIES

The six product proposals share much in common. The most notable commonalities are their technological neutrality, their expectation to be a part of a multi-use application, and their acceptance of asymmetry in their response. The expectation to be a part of a multi-use application implies each Load Shift product anticipates serving a variety of customers, distribution-level, or wholesale-level needs consistent with applicable requirements of each product. No proposal suggests the customer response would serve only one grid need.

DIFFERENCES

To gain insight about the key differences in the six proposals, the Working Group identified six differentiating factors: dispatch method, dispatch granularity (both locational and temporal), role of the investor owned utility, role of aggregators, targeted customer classes and regulatory readiness. The following section walks through each of these differentiating factors, showing where each proposal stands relative to the others.

To illustrate these differences, the relative position of each proposal has been mapped along a spectrum. The extremes of the proposals are identified at either end of the spectrum. For context, two alternative approaches to Load Shift, Time of Use (TOU) rates and XSP, are also included. Each proposal is represented by a labeled, colored dot. Where a proposal's position on the spectrum may depend on certain circumstances or range between positions, whiskers stem from the applicable dot to the alternate position.

These illustrations are offered a tool for orientation to the diversity of these proposals, but do not represent a ranking. Rather than communicating a normative "good" or "bad" conclusion, this evaluation aims to show the relative strengths of proposals, each with unique advantages.

Drawing on the comparisons depicted in each diagram, the importance of each criterion is discussed, advantages and barriers are identified, and insights drawn.

DISPATCH METHOD

At the extreme ends of this spectrum are CAISO market integration and out-of-market dispatch. LSR 2.0, a fully integrated product dispatched based on day-ahead or real-time market price signals, lies at the first extreme. MIDAS and the Market Integrated Distribution Service proposals could both participate in CAISO markets at the customer, aggregator, or DSO's discretion. These three products are



CAN OUT OF MARKET LOAD SHIFT IMPACT RENEWABLE CURTAILMENT?

Market Informed Load Shift can indirectly affect market dispatch, and therefore renewable curtailment, even if it is not market dispatched. There are three paths for this impact:

Long-Term: Long-term forecasts are based on historical metered consumption of electricity, adapting it to reflect potential changes in conditions (e.g., economic growth, rising temperatures). By extension, any persistent changes in load, whether they be the result of Load Shift or other demand-side activities, impact long-term forecasts and the resulting procurement decisions (e.g., Resource Adequacy, Integrated Resource Planning).

Day-Ahead: An LSE will use observed metered consumption (as well as factors such as weather) to forecast its load in CAISO's day ahead market. As an LSE's load bid is one input to the CAISO's forecast, observed consumption will impact which supply resources receive a market award.

Real-time: The real-time market adjusts to any discrepancies in forecasted load as compared to demand. Any non-market load shift that can dynamically respond to CAISO forecasts will be able to mitigate curtailment. However, a risk with an out of market approach is that if it is not dynamic, meaning it cannot change output in response to an updated CAISO forecast, it may actually result in a more inefficient market. For example, if a load shift resource responds to negative prices (as a proxy for oversupply) by

increasing load, but updated forecasts result in positive prices, the increase in load may turn on generators and could do more harm than if it did not operate or was market integrated.¹

Non-market integrated load shift can impact the wholesale market based on the:

- 1. magnitude of the load change is it enough to rise above noise in load data?
- 2. consistency of the load change is it predictable enough for a forecast to anticipate the change?
- 3. implementation by the forecaster does the LSE effectively represent the change in its forecast?
- 4. granularity of the resource is the response in a location where it can impact local curtailment? As noted in the introduction, over the past three years half of the renewable curtailment was local. If it is dispatchable, can the resource respond in sync with the market's curtailment determinations (15 and 5-minute intervals).

In sum, a resource which is larger, more consistent, effectively handled by the forecaster, and available at the time and place needed will have a greater impact on renewable curtailment. One which is less so, will have less of an impact. A challenge in developing Load Shift is how to maximize this impact without introducing requirements which prevent the participation of customers.

1 The CAISO maintains ancillary service reserves specific to both system and local regions in response to changes in real-time.

designated as "market integrated." Down the line from there lie the "market informed" products, beginning with CCP which is dispatched out of market, but based on daily day-ahead market prices. MIDAS' default proposal, to be dispatched based on a GHG signal continually derived from market data, sits in between the extremes. P4LS and the Distribution Load Shape product forecast market conditions and signal the desired Load Shift to the customer in advance through a targeted schedule. While P4LS updates that signal seasonally, the Distribution Load Shape proposes a permanent schedule which reflects forecasted seasonal variations.

There are several reasons to consider dispatch method a key differentiator. First, current Commission policy requires a demand response resource be market integrated or incorporated in the CEC's Long-Term Load Forecast to be eligible for Resource Adequacy value. Without a change to that policy or improvements in the reflection of Shift in forecasts, all market informed products would presumably

be ineligible for a Resource Adequacy designation, which has traditionally been vital for DR business models. Second, by increasing demand during periods of low net load and decreasing it during periods of scarcity, Load Shift stands to increase market efficiency. The more direct the resource's participation in the market, the more direct the impact and coordination between resources. Third, participant access to market revenues earned through market participation increases the competitiveness of those resources. Fourth, the value for the service is transparently provided by the market. Finally, market dispatch can enable easier tracking of the resource's GHG impact because of the strong correlation between market prices and the carbon intensity of power supplied through the CAISO market.

But these advantages to market integration may be offset by drawbacks. Proponents of the Market Informed approaches cited the cost and complexity of market participation as a primary hindrance. (These challenges are well documented¹⁹ and are currently being addressed in the Supply Side

¹⁸ D.15-11-042, CPUC.

^{19 &}quot;Distributed Energy Resources Integration: Summaries and Opportunities" Olivine. January, 2014 & "Load Modifying Resource Demand Response Operations Working Group Compliance Report" Clean Coalition. May, 2015.

Working Group for Demand Response, so they are not repeated here). With lower transaction costs, market informed approaches could increase the reach of Shift to customer loads and classes that are not market integrated. The P4LS product, which is akin to an opt-in Time of Use rate that gets updated seasonally, may offer a single customer a chance to participate with considerably less complexity than, for example, PDR-LSR which requires an investment in storage, alters the customer's price signal every 15 minutes, requires aggregation, and implies greater performance risk.

DISPATCH LOCATIONAL GRANULARITY

Dispatch Locational Granularity

MIDAS TOU P4LS LSR 2.0 XSP CCP MINTDS

DLAP SUBLAP NODAL DLS

Circuit

At the extreme ends of this spectrum are a CAISO Default Load Aggregation Point and a distribution circuit. These extremes warrant some emphasis as the difference between both ends is quite substantial. Whereas there may only be one to a dozen distribution circuits per Pnode, there could be thousands of circuits across a Default Load Aggregation Point. In between the extremes lie sub-load aggregation points and Pnodes.

The least granular dispatch proposed would be MIDAS based on a GHG signal derived from analysis of generation across a Default Load Aggregation Point. Moving to the right along the spectrum lies a cluster of proposals that would dispatch at the sub-lap level, including Distribution Load Shape, LSR 2.0 and P4LS. Further downstream sits CCP, dispatching at the Pnode and Market Integrated Distribution Service which envisions active dispatch by a Distribution System Operator at the circuit-level. A whisker stemming from MIDAS denotes that if the resource is aggregated and dispatched based on market prices (instead of GHG signals derived from system-wide facilities), more locational granularity could be achieved.

There are several reasons to consider locational granularity of dispatch a key differentiator. First, market price signals are obscured if/when they are a compilation or average of nodal prices, as is the case for all proposals except CCP and Market Integrated Distribution

Service. This averaging can diminish the impact (and investment in) nodal

market efficiency. Second, granular dispatch can solve more problems. For example, if there is a local oversupply event happening in a load pocket in the north due to transmission constraints and a Load Shift resource that is dispatchable or targeted on a system basis is located in the south, it cannot relieve the oversupply condition. In addition, the increase in load in the south could have the negative effect of turning on generation in the south to serve the new increase in generation in that area. Ideally, one would have a resource that is able to increase load at the same node where the price is negative. Third, providing local Resource Adequacy or distribution services will require corresponding targeted dispatch. To the extent those needs rise, so

will the need for locationally sensitive dispatch. Underscoring this observation, PG&E's XSP Report concludes, at scale, it will be "imperative" that Load Shift is integrated with distribution planning and operations.²⁰

With these advantages to greater locational granularity noted, achieving

this objective comes at a cost. First, this filter narrows and/ or divides the pool of customers available to provide Load Shift. Second, any Load Shift requires grid operators to have insight into grid conditions on the distribution system, the ability to communicate dispatch signals, and assurances the resource will respond when called. Gaining these capabilities has been the focus of the Commission's efforts to develop distribution services markets and remains a work in progress.²¹

DISPATCH TEMPORAL GRANULARITY

With regards to the temporal granularity of dispatch, the extremes are timescales of hours and seconds. As shown, a cluster of proposals would be available for control at hourly steps, including P4LS, Distribution Load Shape, and CCP.²² LSR 2.0 is available at 15-minute intervals for day-ahead and 5-minute intervals for real-time. The Market Integrated Distribution Service proposal would be available for dispatch at a more granular level (seconds) by distribution operators in service of distribution system needs.

There are several reasons to consider temporal granularity of dispatch a key differentiator. First, the ability to meet



certain grid needs may depend on the dispatch time for the

prices, which provide greater fidelity, leading to increased

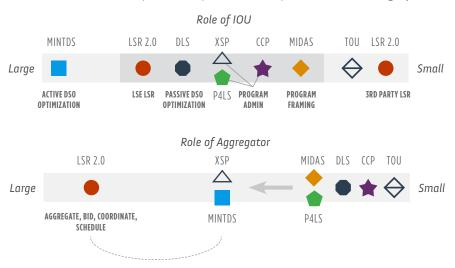
^{20 &}quot;Excess Supply DR Pilot 2015-2017 Summary and Findings". Olivine and PG&E. August, 2018.

²¹ R.14-08-013 (Distribution Resource Planning) CPUC and R.14-10-003 (Integration of Distributed Energy Resources) CPUC.

²² CCP could be hourly, 15 minute or 5 minute depending on the LSE capability.

Load Shift: quicker responses enable more grid needs to be met. For example, CAISO markets clear at 15 and 5-minute increments, determining whether and how much renewable curtailment occurs. Alignment with those time increments provides for a more direct impact on renewable curtailment. Furthermore, Resource Adequacy and distribution services have defined response times. To be eligible to serve those needs, a Load Shift resource must have corresponding responsiveness.

These advantages noted, some customers may not be able to respond quickly or invest in technologies which would automate their response and provide the required



telemetry to grid operator(s) who rely on the Load Shift. More temporally granular dispatch likely requires investment in automation technologies.

ROLES OF IOU AND AGGREGATORS

The six proposals anticipate a wide range of roles for Investor Owned Utilities (IOUs)²³ and at least one key, potential difference in the role of the aggregator. The extremes are designated "large" and "small" to represent the relative complexity and involvement.

With regards to the role of the utility, the Market Integrated Distribution Service proposal anticipates the largest role for a utility, as it envisions the utility acting as a Distribution System Operator, actively optimizing the Load Shift across distribution and wholesale domains. None of the other proposals contemplates the utility optimizing across these domains; all of the other proposals envision the Load Shift is passively accommodated by the utility in its service as a distribution system operator.

ROLE OF COMMUNITY CHOICE AGGREGATION

The Working Group did not benefit from representatives familiar with the plans and interests of Community Choice Aggregators. Subsequent initiatives to develop demand response products would benefit from such perspective.

A second distinct category includes LSR 2.0 (IOU program), Distribution Load Shape, P4LS, CCP and MIDAS. In this category the LSE or utility serves as a program administrator,

> with decreasing degrees of involvement as you move from left to right along the spectrum. Distinct in this category is LSR 2.0 (third party aggregation), in which the utility plays a relatively passive role.

With regards to the role of the aggregator, the proposals initially fall at two extremes. LSR 2.0 requires a role for third party aggregators and all other proposals do not. MintDS envisions the utilization of third party aggregators with DSO responsible for scheduling coordination functions with CAISO. As detailed in the other non-LSR 2.0 proposals, a role for aggregators is possible and potentially beneficial (which is signified in the diagram by an arrow moving from right to

left), but do not require third party aggregators.

Why does this matter? First, one of the Commission's guiding principles speaks to its desired role for third parties: *demand response shall be market-driven leading to a competitive, technology-neutral, open-market in California with a preference for services provided by third-parties...²⁴ Examining the proposals relative to this principle suggests a tension that may require further discussion. Second, the success of Load Shift may depend on effective coordination between utilities, aggregators and customers. Third, the respective roles of utilities and aggregators impact how one would incentivize customers to take desired actions.*

²³ In this context a utility may have responsibilities as both a Load Serving Entity and Utility Distribution Company. A detailed delineation is not provided herein, but highlight implications of this difference are noted.

²⁴ D. 16-09-056, Page 47. CPUC

HOW DOES LOAD SHIFT FIT INTO DRAM?

The Commission has developed the Demand Response Auction Mechanism (DRAM) to enable the exchange of Resource Adequacy from market integrated demand response providers and LSEs. To the extent Load Shift products will be offered by third party aggregators and meeting grid needs beyond energy market participation, DRAM may be a suitable mechanism to facilitate that exchange. To accomplish this outcome further consideration to the product definition and a corresponding contract mechanism would be warranted. The Commission is currently reviewing and evaluating the future of DRAM, in which a decision has not been made at the time this report was submitted.

TARGETED CUSTOMER CLASS

The proposals can also be differentiated by their envisioned reach from a few "targeted" customers to many "mass market" customers. Along this criteria, P4LS and the Distribution Load Shape proposal both intend to serve many customers, which is made possible in part by the assumption those customers will participate relatively passively. Like a Time of Use rate, these proposals provide customers an initial target schedule and an incentive to match their load to that schedule; with the exception of P4LS's seasonal update, no further signaling to the customer is anticipated. In contrast, MIDAS, LSR 2.0, and the Market Integrated Distribution Service proposals would provide frequent signal(s) and depend on customer responses. Of note, LSR 2.0 is able to aggregate price responsive load, while MIDAS is able to be used for either price responsive or environmentally driven load. Finally, whereas all the other proposals are envisioned to be open to all customers, CCP would be initially focused on large Commercial & Industrial customers.

To reach the full potential of Load Shift in California estimated by LBNL, a broad strategy may be needed. While LBNL's study estimates most Load Shift capabilities are from the commercial and industrial sectors, residential customers may also make meaningful contributions. The proposals herein offer points of entry to a range of customer classes and types. The Working Group regards this diversity as one of the key strengths of the proposals.

Targeted Customer Class TOU P4LS DLS MIDAS LSR 2.0 MINTDS CCP Mass Market PASSIVE CUSTOMERS ACTIVE CUSTOMERS C&I

REGULATORY READINESS

Recognizing time and resources are limited, the Working Group considered the regulatory hurdles of each product as an additional data point when comparing the products. There are barriers to regulatory readiness that are shared by all six of the proposals. These shared challenges are identified below as a part of the Working Group's recommendations for "next steps." Beyond these shared challenges, there are barriers that are specific to some product proposals. They are as follows:

REGULATORY BARRIERS

■ LSR 2.0	 Implementation of another phase of ESDER Equivalent new tariffs or contracts with the LSE
★ ССР	 Change of FERC – jurisdictional non-coincident demand charges (or mitigation) General Rate Case Phase 2 to evolve into a rate
♦ MIDAS	None, but there is additional value creation with more granular advanced Metering Infrastructure (AMI data visibility
P4LS	Development of a new settlement and baseline methodology
MintDS	 Development of new DR model for Distribution Services New tariffs or contracts with the UDC Implementation of Multi-Use Application rules (expected in 2019) All LSR 2.0 dependencies
Distribution Load Shape	Development of load shapes by circuits (e.g., PG&E has 3,000+ distribution circuits) Development of new DR model for Distribution Services New tariffs or contracts with the UDC Implementation of MUA rules (expected in 2019)

These barriers have varying degrees of difficulty: none are easy, none are insurmountable.

ADDITIONAL CONSIDERATIONS

RESOURCE ADEQUACY

The Commission's current Resource Adequacy construct²⁵ recognizes the capacity value of load shed consistent with current Resource Adequacy requirements (i.e., Must Offer Obligations) but may not recognize the full value of Load Shift. The Working Group also considered the potential for Load Shift to make positive contributions toward raising minimum net load (which in turn reduces downward and upward ramping "flexible capacity" needs). Neither of these positive contributions would be eliqible for direct

Resource Adequacy credit under the current framework, although if such contributions are effectively reflected in load forecasts, their value would materialize. Given these circumstances, the Working Group considered whether changes to the current Resource Adequacy construct

²⁵ Key parts of the current Resource Adequacy framework are under active consideration in R.17-09-029 and the CAISO's Resource Adequacy Enhancements stakeholder initiative. The Working Group's recommendations are up to date as of December 2018.

may be warranted to allow providers of Load Shift additional incentives.

The Working Group proposes the following suggestion for further consideration in the Resource Adequacy context:

- As a threshold matter, current Resource Adequacy rules require that any service of flexible Resource Adequacy must be bundled with service of system/local Resource Adequacy. A Load Shift provider cannot have a contract with an LSE to provide flexible Resource Adequacy without also obligating that resource to be available during a system/local peak. This requirement limits the demand response resources available to serve ramping needs, as some resources may be available to serve the ramp, but not willing to commit to also serving the peak. Further consideration of whether the justifications for this rule outweigh the resulting negative impact on demand response resources is warranted.
- Load Shift can increase demand during the downward ramp, thereby reducing the need for generators to be taken offline or curtailed during that period. Whether and to what extent this contribution creates Resource Adequacy value warrants further consideration.
- Load Shift can raise minimum load thereby reducing the need for downward and upward flexible Resource Adequacy. Whether and to what extent this contribution warrants a Resource Adequacy value warrants further consideration.

The Working Group recognized that any determination of Resource Adequacy value may introduce performance requirements (e.g., telemetry, response time, response duration) on the providers of Load Shift. Those performance requirements may vary by the Resource Adequacy service being provided. Discussion of the appropriate performance requirements should be considered alongside the positive contributions identified above.

The Working Group considered whether Resource Adequacy payments are necessary to incentivize customer and/or aggregator participation in the development of Load Shift. The Working Group concludes that, if in considering the questions raised here, the Commission finds Load Shift provides a reliability service, commensurate Resource Adequacy capacity payments would be appropriate; however, if the resource does not provide reliability services, capacity payments should not be used to incent Load Shift. In that circumstance, other incentive instruments may be more appropriate.

DATA ACCESS

The Working Group considered whether there were any data access issues which must be addressed to support the development of Load Shift in California. The Working Group concludes that Rule 24/32, as well as ongoing efforts under

the Distribution Resource Planning proceeding (R.14-08-013) and the new applications filed by each utility to expand click-through, ²⁶ should provide an adequate foundation for addressing most data access issues related to Load Shift. The Working Group recommends that the Commission make clear that providers of Load Shift are eligible to access data under Rule 24/32 and Distribution Resource Planning, consistent with the rules applied to any of the entities.

Beyond that foundation, the Working Group notes that several proposals require access to price or GHG signals, price information from the wholesale markets, or distribution grid condition data. In the event those proposals are further pursued, the pilot or program development process should detail how the provider would access the necessary data

GREENHOUSE GAS EMISSIONS

Per the direction of D.18-06-012, GHG emission impacts were considered for each proposal and included in the product descriptions. As a threshold matter, the Working Group adopted two guidelines for its approach to complying with this directive. First, while the Commission's direction was specific to storage, the Working Group decided to consider GHG impacts of Load Shift from all technologies. This guideline was considered consistent with the Working Group's commitment to technological neutrality. Second, the Working Group interpreted the direction to consider GHG impacts of Load Shift generally, but not to resolve the question with finality.

Following these guidelines, the emissions impacts of Load Shift were evaluated on two criteria. First, if the proposal was market integrated and/or resulted in incremental consumption during periods of negative pricing, that proposal would not require additional emissions metrics due to the strong correlation between negative prices and GHG emissions in CAISO markets. Second, If the proposal was not market integrated or was reasonably expected to result in consumption during periods of positive prices, that proposal would need to identify its proposed emission metric for further consideration by the Commission. Detailed proposals for how these emission metrics would work could be considered at the request of the Commission, but need not be delineated at this time and would be best addressed in coordination with comparable determinations being considered in the Self Generation Incentive Program.

The Working Group saw fit to develop and consider a first order analysis of the GHG impacts from Load Shift.²⁷ This analysis was not intended to provide a definitive assessment or to be specific to individual resources. Rather, the analysis provides high-level assurance that a diverse portfolio of Load Shift resources will, on average, reduce GHG emissions. From this preliminary assessment, the Working Group draws the following hypotheses:

²⁶ A18-11-015, A.18-11-016, A.18-11-017

²⁷ Presentation to the Load Shift Working Group by Peter Alstone. November 2018. https://gridworks.org/wp-content/uploads/2018/12/LSWG_GridImpacts_Brief_20181126.pdf

- Broadly, Load Shift stands to significantly reduce GHG emission by reducing renewable curtailment.
- Were Load Shift mature in 2017, approximately 50% of the operational curtailment may have been avoided by a shift of 1% of retail load.
- Both market integrated and market informed Load Shift can be impactful. The market integrated approach results in a more direct positive impact on curtailment; while the market informed approach has the advantage of also providing greater peak load reduction and energy market cost savings.

Several aspects of the GHG Emissions impact issue may warrant further consideration. Is it necessary for every resource providing Load Shift to reduce GHG emissions? Or, alternatively, would the standard for judging emission impacts be set at a Load Shift program or portfolio level? Similarly, does the Load Shift resource need to reduce emissions during every hour or event period it operates, or produce a net reduction over the course of a season or year? Finally, is it enough for a Load Shift resource to *not* increase emissions, or must it reduce them? The Commission's disposition on these questions could impact key aspects of the proposals advanced herein, including how the GHG impact of each would be assessed, how asymmetrical the take and shed could be, how they would be scheduled to operate, etc. Therefore, further guidance from the Commission is requested. Stakeholders are prepared to support such inquiries as the Commission's consideration of Load Shift develops.

COORDINATION WITH CAISO

The Working Group completed the task of considering closer coordination with CAISO by developing a product proposal (LSR 2.0) which is fully CAISO market integrated and evaluating the advantages and disadvantages of that integration. If the market informed proposals proffered herein were offered broadly to a large number of customers, new challenges and opportunities for coordination with CAISO would emerge. CAISO also recognized the value of market informed products ability to meet the goals of Load Shift.

The CAISO proffered substantial contributions to all product proposals and anticipates ongoing collaboration with stakeholders and the Commission in the forthcoming rulemaking on new models of demand response

RECOMMENDATIONS

Based on all of the above, the Working Group makes the following recommendations for Commission consideration.

- 1. The Commission should bring a new focus to developing Load Shift to support renewable integration and distribution system planning and operations.
- 2. The Commission's engagement with Load Shift should be actively coordinated with related efforts underway at the California Energy Commission and CAISO, as well as related Commission proceedings.²⁸
- 3. The Commission should continue with a period of experimentation that will ensure adequate and proactive testing of policies, incentives and business models related to Load Shift. Begin by inviting pilot proposals in early 2019 along the lines of the products envisioned here. Use insights gained to support a mature Load Shift market by 2025.²⁹
- 4. The Commission should consider how to incentivize Load Shift and ensure incentives are consistent with the value the resource creates, including the avoidance of renewable curtailment and other grid services identified in the "Introduction" to this Report. With regards to the value of Load Shift, several questions warrant further consideration:
 - a. How should the Commission recognize the value of avoided renewable curtailment? Should such value be monetizable as an incentive for Load Shift?
 - b. Load Shift allows California customers to benefit from negative- and low-priced energy, rather than exporting that benefit through regional exchanges. How should this value be reflected in the Commission valuation of Load Shift?
 - c. How should the impacts of Load Shift on distribution system operations and planning, which can be both positive and negative, impact the value of Load Shift? How should the products be coordinated and managed to mitigate distribution risk?
- 5. Resolution in some of these areas may be needed prior to implementing a Load Shift product:
 - a. **Coordination with Retail Rate Design:** Increasing energy consumed (take) raises a customer's volumetric retail consumption charges during certain periods and may increase its demand charges. Reaching the full potential of Load Shift will require additional consideration of retail rate design.
 - b. **Incrementality with providing other services:**A resource value stacking Load Shift with any other service will be dependent on the outcomes

²⁸ Related Commission proceedings include SGIP (R.12-11-005), Integration of Distributed Energy Resources (R.14-10-003), Distribution Resource Planning (R.14-08-013), Integrated Resource Planning (R.16-02-007)

- of proceedings at the CPUC related to value for distribution services (e.g., Integration of Distributed Energy Resources) and any updates to the Commission's adopted Multiple-Use Application rules. Where the Multi-Use Application conversation is taken up next and whether it will expand beyond energy storage are open questions.
- c. **Dual Participation:** Dual Participation rules were developed in light of load curtailment and will require an update in light of the bi-directional nature of Load Shift. No active proceeding at the CPUC discusses dual participation in light of bi-directional DR, but since dual participation rules can be logically considered a subset of broader MUA rules, rules for dual participation with Load Shift may be most appropriate in a successor MUA proceeding.
- d. **Performance Evaluation:** For any DR that uses a baseline (not just for load increase), baselines will need to be evaluated and potentially updated in light of more frequent dispatch, device participation, bi-directional operation, and export. No active Commission proceeding discusses this topic.
- e. **Implementation Costs:** Implementation costs will vary and are dependent on a final design of each product.
- f. CEC Demand Forecast: The demand forecast will need to incorporate the demand-side changes associated with any non-market integrated products.
- g. **Role of utility and third-party aggregator:** The design and implementation of a Load Shift product may vary as either the utility or the third-party aggregator take on a greater or smaller role.

APPENDIX A

CONTRIBUTING ORGANIZATIONS

Advanced Microgrid Solutions

Brattle Group

C Power

California Efficiency and Demand Management Council

California Energy Storage Association

California Institute for Energy and the Environment

California ISO

California Large Energy Consumers Association

California Public Utilities Commission California Solar and Storage Association California Solar Energy Industries Association

California Energy Commission

Center for Sustainable Energy

Clean Coalition

Community Choice Partners

Con Edison

E3

Ecco International Energy Center Energy Innovation

EnergyHub Energy-Solution

Enernoc Engie Entergy Evolve Energy Gridworks

Just Energy

Lawrence Berkeley National Laboratory

Natural Resources Defense Council

Nest

NRG Curtailment Solutions

Ohmconnect

Olivine

OpenEE

OPower

Pacific Gas & Electric Company

Pika Energy

Public Advocates Office

Sacramento Municipal Utility District San Diego Gas & Electric Company

SCD Energy Solutions

Schatz Energy Research Center

SLAC National Accelerator Laboratory

Smarter Grid Solutions

Sonnen Batterie

Southern California Edison

Strategy Integration

Steffes Stem Strategen Sunrun Tesla THEnergy UMining

Union of Concerned Scientists

Watt Time

Willdan Corporation

A DIVERSITY OF POTENTIAL LOAD SHIFT MODELS

● LSR 2.0 ★ CCP ◆ MIDAS ♠ P4LS ■ MINTDS ● DLS △ XSP ♦ TOU

Refer to pages 7-12 for summary descriptions of the proposals

